
Nice Nugs Dried Cannabis Flower Photos: A Visual Symphony to Elevate Your Cannabis Photography

In the realm of cannabis photography, Nice Nugs stands as a beacon of visual brilliance, capturing the mesmerizing beauty of dried cannabis flowers with unparalleled artistry and precision. These exquisite images transcend mere documentation, transforming into works of art that celebrate the vibrant hues, intricate textures, and captivating details of this remarkable plant. Dive into this comprehensive exploration of Nice Nugs photography, showcasing the techniques, tips, and inspiration behind these stunning creations.

The Allure of Dried Cannabis Flower Photography

Dried cannabis flowers possess an intrinsic beauty that has captivated artists and photographers alike. Their kaleidoscope of colors, from deep emeralds to fiery reds, provides a rich palette for visual exploration. The intricate trichomes, delicate pistils, and graceful curves create a subject matter that is both visually stunning and endlessly fascinating.



Nice Nugs 2 - Dried Cannabis Flower Photos: More Nuggets of Pure Green Goodness by Greg Sullivan



Techniques for Captivating Cannabis Photography

To capture the essence of Nice Nugs, photographers employ a range of techniques that enhance the flower's natural beauty. These include:

- Macro Photography: Using specialized macro lenses, photographers zoom in on the smallest details of the flower, revealing the intricate trichomes and pistils that give cannabis its distinctive appearance.
- Close-up Photography: By getting up close and personal with the flower, photographers capture the overall shape, texture, and vibrant colors that define each strain.
- Lighting: Lighting plays a crucial role in cannabis photography, illuminating the flower's colors and highlighting its unique features. Natural light, studio lighting, and flash can all be used to achieve different effects.
- Composition: Careful composition is essential for creating visually appealing images. Photographers use techniques such as the rule of thirds and leading lines to guide the viewer's eye through the photo.

Tips for Elevating Your Cannabis Photography

Whether you're a seasoned professional or just starting your journey in cannabis photography, these tips will help you elevate your skills:

 Choose the Right Camera and Lens: Invest in a camera with good image quality and a macro lens that allows you to capture the flower's intricate details.

- Experiment with Lighting: Experiment with different lighting conditions to find the best way to showcase the flower's colors and textures.
- Pay Attention to Composition: Think about how you arrange the flower in the frame and use composition techniques to create a visually appealing image.
- Edit with Care: Use post-processing software to enhance the colors, contrast, and sharpness of your images without overng it.
- Practice, Practice, Practice: The key to mastering cannabis photography is practice. Take as many photos as you can and experiment with different techniques to find what works best for you.

Inspiration from Master Photographers


The world of Nice Nugs photography is filled with talented artists who have mastered the art of capturing the beauty of cannabis flowers. Here are a few photographers whose work is sure to inspire:

- @nice.nugz: With over 1 million followers on Instagram, @nice.nugz is known for his stunning close-up photography that showcases the intricate details and vibrant colors of cannabis flowers.
- @cannabis_creative: @cannabis_creative is a collective of cannabis photographers who share their work on Instagram. Their gallery features a wide range of styles, from macro photography to outdoor shots.
- @weed_photography: @weed_photography is another popular
 Instagram account dedicated to cannabis photography. Their feed

features a variety of images, including macro shots, close-ups, and lifestyle photos.

Nice Nugs photography is an art form that celebrates the beauty of dried cannabis flowers. By employing specialized techniques, paying attention to composition, and practicing regularly, you can elevate your cannabis photography skills and create stunning images that capture the essence of this remarkable plant.


So embrace your creativity, experiment with different approaches, and share your own unique vision of Nice Nugs with the world.



Nice Nugs 2 - Dried Cannabis Flower Photos: More Nuggets of Pure Green Goodness by Greg Sullivan

****		5 out of 5
Language	;	English
File size	;	3801 KB
Screen Reader	;	Supported
Print length	;	585 pages
Lending	:	Enabled
Item Weight	:	14.6 ounces





Your Mental Health and Wellness in the Post-Pandemic Era: A Comprehensive Guide to Thriving in the New Normal

The COVID-19 pandemic has left an undeniable mark on our collective mental health. The unprecedented stress, isolation, and uncertainty of the past few...



The Music of Hope, Dreams, and Happy Endings: Five-Finger Piano for the Soul

In the realm of beautiful music, there exists a captivating style that transcends the boundaries of technical brilliance and speaks directly to the human spirit. Five-finger...