
How To Successfully Breed And Raise Betta Fish: A Comprehensive Guide

Betta fish are popular and beautiful fish that can be a joy to own. They are relatively easy to care for, but breeding and raising them can be a bit more challenging. This guide will provide you with all the information you need to successfully breed and raise betta fish.



Breeding and Raising Betta Fish: How to Successfully Breed and Raise Betta Fish by Linda Benson

****	4.2 out of 5
Language	: English
File size	: 526 KB
Text-to-Speech	: Enabled
Screen Reader	: Supported
Enhanced typese	tting: Enabled
Print length	: 48 pages
Lending	: Enabled



Choosing the Right Betta Fish

The first step to breeding betta fish is to choose the right fish. You will need a healthy male and female betta. The male should be vibrant and active, with long, flowing fins. The female should be healthy and have a plump belly.

Setting Up the Breeding Tank

The breeding tank should be at least 5 gallons in size. It should have a heater and a filter. The water should be between 78-82 degrees Fahrenheit and have a pH of 6.5-7.0.

You will also need to add some plants to the tank. Plants will provide cover for the fry and help to keep the water clean.

Introducing the Betta Fish

Once the breeding tank is set up, you can introduce the betta fish. The male and female should be separated by a divider. This will allow them to get used to each other without fighting.

After a few days, you can remove the divider and allow the fish to breed. The male will chase the female around the tank until she is ready to mate. The female will then lay her eggs on the underside of a leaf or on the side of the tank.

Caring for the Eggs

Once the female has laid her eggs, you will need to remove her from the tank. The male will then fertilize the eggs and guard them until they hatch.

The eggs will hatch in 2-3 days. The fry will be very small and will need to be fed infusoria or baby brine shrimp.

Raising the Fry

The fry will grow quickly and will need to be moved to a larger tank as they grow. You will also need to start feeding them larger food, such as flake food or pellets.

The fry will be sexually mature in about 6 months. You can then start breeding them to produce your own betta fish.

Troubleshooting

There are a few things that can go wrong when breeding betta fish. Here are some common problems and how to solve them:

- The male and female are not compatible. If the male and female are not compatible, they will not breed. You may need to try a different pair of fish.
- The water conditions are not right. The water in the breeding tank must be between 78-82 degrees Fahrenheit and have a pH of 6.5-7.0.
 If the water conditions are not right, the eggs will not hatch.
- The fry are not getting enough food. The fry need to be fed infusoria or baby brine shrimp several times a day. If the fry are not getting enough food, they will not grow properly.

Breeding and raising betta fish can be a rewarding experience. By following the tips in this guide, you can increase your chances of success. With a little patience and care, you can enjoy the beauty and companionship of betta fish for years to come.




Breeding and Raising Betta Fish: How to Successfully Breed and Raise Betta Fish by Linda Benson

🔶 🚖 🚖 🌟 🔺 4.2 (ΟL	ut of 5
Language	;	English
File size	:	526 KB
Text-to-Speech	:	Enabled
Screen Reader	:	Supported
Enhanced typesetting	:	Enabled
Print length	:	48 pages

Lending


: Enabled





Your Mental Health and Wellness in the Post-Pandemic Era: A Comprehensive Guide to Thriving in the New Normal

The COVID-19 pandemic has left an undeniable mark on our collective mental health. The unprecedented stress, isolation, and uncertainty of the past few...



The Music of Hope, Dreams, and Happy Endings: Five-Finger Piano for the Soul

In the realm of beautiful music, there exists a captivating style that transcends the boundaries of technical brilliance and speaks directly to the human spirit. Five-finger...